Reasoning and Problem Solving - Position and Direction Consolidation - Year 6

#### About This Resource

This resource is aimed at Year 6 Secure and has been designed to give children the opportunity to consolidate the skills they have learned in Autumn Block 4 – Geometry: Position and Direction.

The questions are based on a selection of the same 'small steps' that are addressed in the block, but are presented in a different way so children can work through the pack independently and demonstrate their understanding and skills.

## Small Steps

Coordinates in the first quadrant Coordinate in four quadrants Translations Reflections

## National Curriculum Objectives

Mathematics Year 6: <u>Describe positions on the full coordinate grid (all four quadrants)</u> Mathematics Year 6: <u>Draw and translate simple shapes on the coordinate plane, and</u> <u>reflect them in the axes</u>

Did you like this resource? Don't forget to <u>review</u> it on our website.



classroomsecrets.com

Reasoning and Problem Solving - Year 6 - Teaching Information

<u>Reasoning and Problem Solving – Position and Direction Consolidation – Year 6</u>

WE'RE HIRING!

**Playground Engineers** 



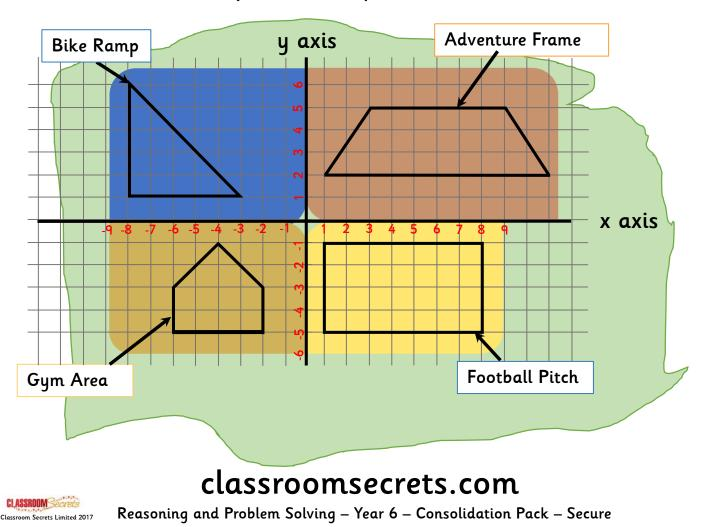
The local council are looking for children to help plan the redevelopment of a major parkland. The area has fallen into disrepair and is posing a risk to the health and safety of those using it.

Have you got what it takes to plan and create an inspiring playground? The council want to hear from you!

Show your planning credentials by completing the job application pack below.

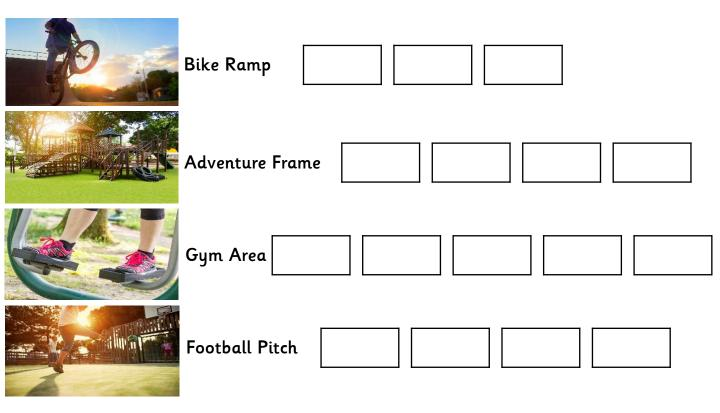
Here is the map on of the playground space, the areas have been labelled and a grid has been placed over to help with planning.

You will need this to answer questions in the pack below.



Reasoning and Problem Solving - Position and Direction Consolidation - Year 6

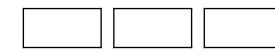
1. Write the co-ordinates for the vertices of each piece of large equipment.



The council have now reviewed the waterworks and electric services to the area and have realised the bike ramp will run across a large water main. The bike ramp will need to move to avoid crossing the pipe.

The section of pipe which crosses the area runs from (-9, 0) to (-7, 7), you will need to move the bike ramp.

2. Which 3 co-ordinates for the ramp will mean the pipe is free from the ramp and easy to access?





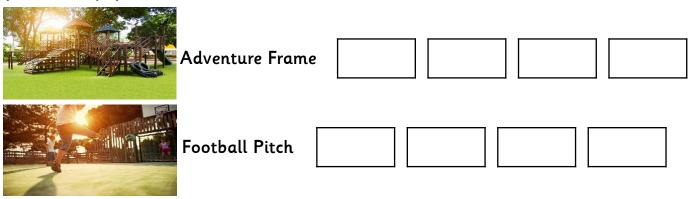
Your email is down, you can't send the new plan and the builder needs to get to work. Can you write instructions to describe the translation of the bike ramp? Your assistant will read these to the builder on the phone.

# classroomsecrets.com



Reasoning and Problem Solving - Year 6 - Consolidation Pack - Secure

3. The council have had a change of plans and would like to swap the football pitch and the adventure frame to avoid balls hitting people in the park. Reflect the two pieces of equipment and write their new co ordinates below?



What do you notice about your new coordinates? Compare them to your previous answers:

The council have had a complaint about the plans from a local resident, they feel the bike ramps will be visible from their garden and create an eyesore.

4. The ramps will need to be moved further away and so will be swapped with the football pitch. Using the new coordinates of the football pitch above and the original coordinates of the bike ramp, reflect them across the y axis. What are the new coordinates for the two structures?

	Bike Ramp
	Football Pitch
Vill the gym interfere v	ith the pipe mentioned earlier?

Congratulations YOU GOT THE JOB!



classroomsecrets.com

Reasoning and Problem Solving – Year 6 – Consolidation Pack – Secure

#### <u>Reasoning and Problem Solving – Position and Direction Consolidation – Year 6</u>

1. Coordinates for each area could be written in any order

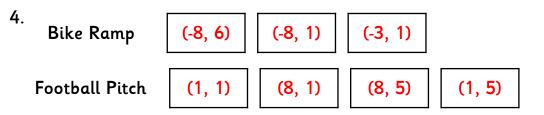
Bike Ramp	(-8, 6)	(-8, 1)	(-3, 1)		
Adventure Frame	(1, 2)	(3, 5)	(9, 5)	(11, 2)	
Gym Area	(-4, -1)	(-2, -3)	(-2, -5)	(-6, -5)	(-6, -3)
Football Pitch	(1, -1)	(8, -1)	(8, -5)	(1, -5)	

2. (-6, 6) (-6, 1) (-1, 1)

Move the bike ramp 2 squares to the right, or add 2 to the x axis coordinate.

3.				
Adventure Frame	(1, -2)	(3, -5)	(9, -5)	(11, -2)
Football Pitch	(1, 1)	(8, 1)	(8, 5)	(1, 5)

Only the y axis coordinates change and the negative values become positive, the positive values become negative.



Will the gym interfere with the pipe mentioned earlier? Yes

classroomsecrets.com

CLASSROOM Secrets Limited 2017 Reasoning and Problem Solving – Year 6 – Consolidation Pack – Secure ANSWERS